

# Central Otago Economic Performance Indicators August 2022

These economic indicators are intended to give businesses and the community an up to date understanding of how the Central Otago economy is trending. The indicators have been chosen from data sources that are available monthly at a district level. For a more in depth understanding of the structure of the Central Otago economy and the long term trends please view our economic profile provided by Infometrics.



# **Consumer Spending**







# Total weekly consumer spend vs 2019 Source: Marketview





### Total weekly consumer spend vs 2019



# Total weekly consumer spend vs 2019

— Accommodation

Arts and recreation services





The weekly consumer spending data is an indicator of change in expenditure patterns in the economy. It does not give dollar amounts as the data does not include certain types of spending e.g. online spending. Interactive dashboards for the above spending data can be found <a href="https://example.com/here/beauty-spending-neeth-n

#### Limitations

The consumer spending data presented comes from Paymark's network which covers more than 70% of the EFTPOS transactions around the country and provides a good snapshot of spending patterns in New Zealand.

The Paymark data only includes consumer spending payments through EFTPOS machines (mainly in bricks-and-mortar businesses) and for the most part excludes online spending.

The Paymark data will exclude: Cash spending, Direct online bank spending, e.g. ordering online, Payments via alternative payment networks, such as Verifone, Paypal, AliPay, WeChatPay and ApplePay.

## **Industry classifications**

#### Accommodation

Accommodation

#### Arts and recreation services

Museum Operation

Zoological and Botanic Gardens Operation

Nature Reserves and Conservation Parks Operation

Performing Arts Operation

Creative Artists, Musicians, Writers and Performers

Performing Arts Venue Operation

Health and Fitness Centres and Gymnasia Operation

Sport and Physical Recreation Clubs and Sports Professionals

Sports and Physical Recreation Venues, Grounds and Facilities

Operation

Sport and Physical Recreation Administrative Service

Horse and Dog Racing Administration and Track Operation

Other Horse and Dog Racing Activities

Amusement Parks and Centres Operation

Amusement and Other Recreation Activities

Casino Operation

**Lottery Operation** 

Other Gambling Activities

#### **Clothing Footwear and Department stores**

Clothing retailing

Footwear retailing

Watch and jewellery retailing

Other personal accessory retailing

Department stores

#### Home and recreational retailing

Furniture retailing

Floor coverings retailing

Houseware retailing

Manchester and other textile goods retailing

Electrical, electronic, and gas appliance retailing

Computer and computer peripheral retailing

Other electrical and electronic goods retailing

Hardware and building supplies retailing

Garden supplies retailing

Sport and camping equipment retailing

Entertainment media retailing

Toy and game retailing

Newspaper and book retailing

Marine equipment retailing

#### Food and beverage services

Cafes and Restaurants

Takeaway Food Services

Catering Services

Pubs. Taverns and Bars

Clubs (Hospitality)

#### Food and liquor

Supermarkets and grocery stores Fresh meat, fish, and poultry retailing

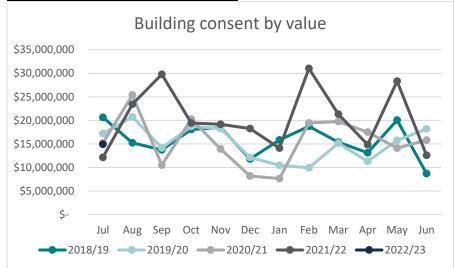
Fruit and vegetable retailing

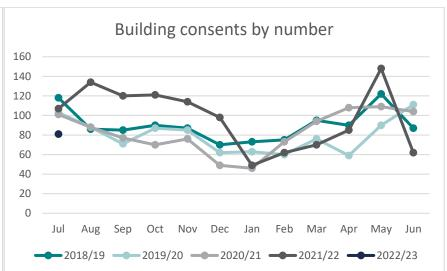
Other specialised food retailing

Liquor retailing

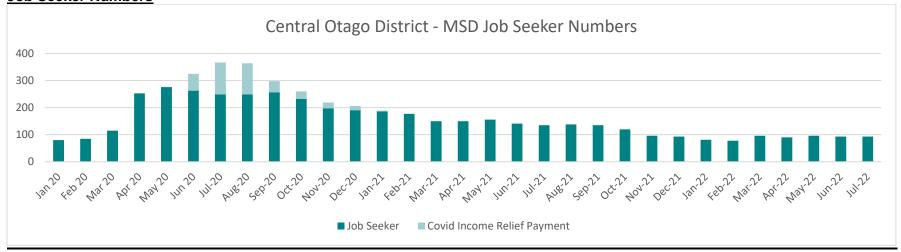


# **Central Otago Building Consents**





# **Job Seeker Numbers**





# Limitations

Job seeker numbers are not the same as unemployment figures as not all unemployed are eligible for MSD's Job Seeker Support, but the numbers do help us understand how employment (and unemployment) is trending in the district.